



PROTOCOL for GMI Proficiency Test, 2017

APPENDICES	1
1 OVERVIEW AND OBJECTIVES	1
2 INTRODUCTION	2
3 OUTLINE OF THE GMI PT	3
3.1 Shipping, receipt and storage of bacterial strains	3
3.2 Using FTP to transfer files	3
3.3 Supplied test material	3
3.4 Procedure and analysis of test material	4
4 DISCUSSION FORUM	5
5 REPORTING OF RESULTS AND EVALUATION	5
5.1 Procedure and analysis of test material	5
5.2 Evaluation of results	7
5.3 Deadline for submission of results	8
5.4 Analysis and publication of results	8
APPENDICES	

HISTORY OF CHANGES; version 3

Under 5.1.2 corrected to: *there should be only 14 st, 11 ec, and 11 sa samples in each file – no more no less*

1 OVERVIEW AND OBJECTIVES

The proficiency test, 2017, consists of three general parts:

- 1a. DNA extraction, purification, library-preparation, and whole-genome-sequencing from **live cultures**
- 1b. Whole-genome-sequencing of **pre-prepared DNA**
2. Phylogenetic/clustering analysis of three **fastq datasets**

NB: Please pay careful attention to instructions regarding the format and naming of results files submitted to the ftp site

The main **objective** of this proficiency test is to quantify differences among laboratories in order to facilitate the development of reliable laboratory results of consistently good quality within the area of DNA preparation, sequencing, and analysis (e.g. phylogeny). This ensures that the discrepancies and differences among laboratories are known and will contribute to the



standardization of whole genome sequencing and data analysis, with the aim to produce comparable data for the GMI initiative. A further objective is to assess and improve the uploaded data to databases such as NCBI, EBI and DDBJ.

The GMI proficiency test 2017 is supported by COMPARE, which has received funding from the *European Union's Horizon 2020 research and innovation programme* under grant agreement No 643476. In addition, the GMI PT 2016 is supported by the GenomeTrakr Network and the National Food Institute, Denmark.

2 INTRODUCTION

GMI is a global, visionary taskforce of scientists and other stakeholders who share an aim of applying novel genomic technologies and informatics tools to improve global patient diagnostics, surveillance and research, by developing needs- and end-user-based data exchange and analysis tools for characterization of all microbial organisms and microbial communities.

The GMI working group 4 (WG4) steered by the US FDA and the National Food Institute, Denmark, has prepared this proficiency test (PT). The PT consists of three parts, each of which are optional, and include assessing (1a) the laboratory's DNA preparation and sequencing procedures, (1b) the laboratory's sequencing output, and (2) the laboratory's procedure to identify variant sites within whole genome sequence data and cluster and distinguish samples based on those variants.

The proficiency test focuses on *Salmonella enterica*, *Escherichia coli* and *Staphylococcus aureus*, and allows for sign-up for each species separately. Note that item 1a and item 1b are parallel; i.e. when signing up for 1a for one species, the participation in 1b is also expected.

The three items consist of

- 1a) DNA extraction, purification, library-preparation, and whole-genome-sequencing of six bacterial cultures: two *Salmonella* strains, two *E. coli* strains and two *S. aureus* strains. Participants will be requested to upload reads to an ftp-site and **optionally** also identify the Multi Locus Sequence Type (MLST) of the strains as well as the resistance genes present in the strains if that is something that is routinely done within the laboratory.
- 1b) Whole-genome-sequencing of pre-prepared DNA delivered by GMI Working Group 4 of the same six bacterial strains mentioned in clause 1a.
- 2) Variant detection and phylogenetic/clustering analysis of three datasets each including fastq data from circa 20 genomes of *Salmonella*, *E. coli*, and *S. aureus*. Note: If performing a reference based approach for variant detection, the reference applied for the analysis must be the species specific references indicated below (see 3.4.2).

Institutes/organizations which signed up to participate will receive the PT-material (bacterial strains, DNA and/or the login for download of datasets) according to the registered sign-up information.

3 OUTLINE OF THE GMI PT

3.1 Shipping, receipt and storage of bacterial strains

In August 2017, around 60 laboratories located worldwide will receive a parcel containing two strains of each *Salmonella*, *E. coli*, and *S. aureus* together with corresponding purified DNA (according to the registered sign-up information). All bacterial strains and DNA are shipped as UN3373, Biological substance category B. Those who signed up for item 2 (phylogenetic analysis) will receive information and login for downloading the three datasets.

Please confirm receipt of the parcel through the confirmation form enclosed in the shipment.

The bacterial strains are shipped as agar stab cultures. On arrival, the bacterial cultures must be stored in a dark place at 2°C to 8°C until handling in the laboratory.

The bacterial DNA is shipped as dried samples using a DNA stabilizing agent (DNASTable® Plus, Biomatrix). On arrival, either rehydrate your sample and store the liquid samples at room temperature in closed tubes, to prevent evaporation. Or store the dried samples in either

- (a) A dry storage cabinet at room temperature (15-25°C or 59-77°F) or
- (b) A heat-sealed, moisture-barrier bag along with a silica gel desiccant pack.
- (c) If sequencing the samples is planned within the first 10 days of arrival of the shipment, you may store the dried samples in the zip-lock bag in which they arrived along with the silica gel desiccant pack. Should moisture start to appear, the desiccant pack must be changed.

3.2 Using FTP to transfer files

For download of fastq files for item 2 and for upload of results, an ftp-server is used. The proficiency test organizer will provide each participant with username and login for this purpose. The ftp-site which will be used for this purpose is cgebase.cbs.dtu.dk. For information on how to transfer files, please see Appendix 1.

3.3 Supplied test material

3.3.1 Item 1a; Bacterial cultures

The bacterial cultures supplied have been sequenced multiple times and the genomes have been closed.

The PT-organizers therefore encourage participants to subculture and prepare the bacterial cultures for storage in your strain collection (e.g. in a -80°C freezer) with the purpose of future internal quality control and to serve as reference if discrepancies are detected during the testing (e.g. they can be used to detect errors such as mis-labelling or contamination).

3.3.2 Item 1b; DNA

The supplied DNA has been stabilized by DNA Stable® plus (<https://www.biomatrix.com/media/dnastable%20Plus/3001-0313.pdf>). Each vial contains a minimum of 2 µg DNA.

Before use, the DNA should be rehydrated. Add 60 – 100 µl water or aqueous buffer to the dried DNA. Incubate the tubes at room temperature for 15 minutes, to allow complete hydration. Gently mix the sample by pipetting, to re-suspend the sample. The rehydrated DNA can be used directly in downstream application.

Unused rehydrated sample can be stored for up to one month at 4 degrees or room temperature.

Optional: The quality of the rehydrated DNA can be checked, by running it on a gel. The amount of DNA supplied in each tube will be sufficient to allow running a small fraction on a gel.

3.3.3 Item 2; Fastq data set

Three datasets, one for each of *Salmonella* (st), *E.coli* (ec), and *S. aureus* (sa) will be available for download from the ftp-site 'cgebase.cbs.dtu.dk'. Login to the ftp-site will be provided directly to each participant. Each dataset will consist of the original fastq files (i.e., whole genome sequence data) from circa 20 samples for phylogenetic cluster analysis based on a tool of the laboratory's own choice; SNP-calling, gene-by-gene, etc.

3.4 Procedure and analysis of test material

3.4.1 Item 1a and 1b; Bacterial cultures and DNA

Subculture the bacterial strains on a relevant growth medium of the laboratory's own choice and incubate. Following incubation and assessment of purity of the bacterial cultures, perform DNA extraction and whole-genome-sequencing according to the laboratory's standard procedure.

For the purified PT-DNA received, perform whole-genome-sequencing according to the laboratory's standard procedure.

For both bacterial cultures and DNA (items 1a and 1b), register relevant information related to the methods applied via https://www.surveymonkey.com/r/PT_2017_bacterial_cultures_and_DNA (also see Appendix 2). Appendix 2 also describes the requested results when analyzing the

sequences as regards the detected antimicrobial resistance genes and as regards the Multi Locus Sequence Type of the bacterial strain.

3.4.2 Item 2; Fastq data set

The three fastq datasets should be downloaded from the ftp-site. They are organized into three different .zip archives appropriately labeled with the taxon they represent (st, ec, or sa). Within each archive the participant will find the paired-end reads. The objective associated with this dataset is to assess the variability of laboratories in the clusters identified, which may be part of routine traceback investigations and/or source-tracking, through the analysis of next-generation sequencing data. As such, the participant should employ their preferred method for constructing a matrix (e.g., gene, SNP, presence/absence, etc.) and for clustering samples (e.g., distance-, maximum-likelihood-, Bayesian-based).

If performing a reference based approach for variant detection, the reference applied for the analysis **must be** st_reference.fasta (*Salmonella*), ec_reference.fasta (*E. coli*) and sa_reference.fasta (*S. aureus*).

4 DISCUSSION FORUM

A web-based discussion forum (<https://foros.isciii.es/viewforum.php?f=7>) is available for participants in the GMI PT 2017, allowing for individual sign-up and discussion with other PT-participants and the PT organizers in relation to issues relating to the analysis for the present PT. Appendix 4 presents detailed information on the PT discussion forum. We strongly encourage the use of this forum as both a resource among participants but also as a platform to ask questions of the organizers – which other participants might also be interested in hearing the answer.

5 REPORTING OF RESULTS AND EVALUATION

For all items (1a, 1b and 2), the results should be captured and entered into the Internet-based survey (https://www.surveymonkey.com/r/PT_2017_bacterial_cultures_and_DNA and https://www.surveymonkey.com/r/PT_2017_FASTQ_dataset). See also Appendix 2 and 3.

5.1 Procedure and analysis of test material

5.1.1 Item 1a and 1b; Bacterial cultures and DNA

Results for item 1a and 1b must be submitted as a batch-upload. The web-interface of the batch upload interface (<https://cge.cbs.dtu.dk/services/ringtrials/>) provides a possibility to upload several isolates in a single submission. The interface is divided into five steps, and a progress bar presents the overview of the submitted files.



Step 1; Login to the server using provided username (gmi_xx) and password (pink area).

Step 2; Download the Excel Metadata template to your computer (green area).

Step 3; Fill in the required fields with all the relevant information (metadata) about the isolates, the associated WGS file names, sequencing platform and sequencing type used to generate the data, etc. Each cell has a brief description of the required metadata. Some of the fields provide drop-down lists with possible metadata. Note that **sample name** should be the **same as label-name of the sample**, e.g. **GMI17-003-BACT** or **GMI17-003-DNA**.

Step 4; When the spreadsheet is properly filled out, upload the metadata file as well as the individual WGS files, that were included as metadata in the spreadsheet, to the web-interface by dropping the files to the 'Drop metadata and sequence files here' (grey area). After this, the spreadsheet will be validated to check if the metadata has the correct format.

If the spreadsheet contains invalid metadata, an error message will appear at the top of the uploader (between blue and green). To fix the errors, correct the errors in the original spreadsheet and upload the updated spreadsheet.

Step 5; Click on the Submit button to upload the files. The progress will be displayed in the Upload Progress bar (below the blue 'Submit' button). It is important to keep the window opened until the upload is completed. Pre-loading and validation will be displayed in blue and uploading – in green. After that, the web-interface will automatically submit the job to the server.

If the job is submitted correctly, you will get an on-screen confirmation message.

Via the Internet-based survey

(https://www.surveymonkey.com/r/PT_2017_bacterial_cultures_and_DNA; see also Appendix 2), answers should be submitted to the questions related to the analysed bacterial cultures and DNA.

5.1.2 Item 2; Fastq data set

For the fastq data set analyses, three types of files should be submitted and please pay close attention to the instructions on how samples and files should be named and which samples to include.

For each dataset:

1. The DNA sequence matrix used for clustering should be in fasta format and have that as the file extension
 - The matrix should only contain **only** those samples provided through the ftp site (i.e., there should be only 14 st, 11 ec, and 11 sa samples in each file – no more no

- less). Please ensure that the fasta alignment has the exact number required by counting the number of sequence header prefixes (>).
- Syntax for the names of samples in the matrix should be **only** the prefix preceding the first underscore in the file name. For example, **st1_1.fastq** should be named **st1** in the matrix.
 - The file should be named as follows **GMILabID_Taxon.fasta** (e.g., **GMI01_st.FASTA**, **GMI01_ec.FASTA**, or **GMI01_sa.FASTA**).
2. The clusters themselves in newick format with the .tre as the file extension
- Again, the tree should only contain those samples provided through the ftp site
 - Syntax for the names of samples in the tree file should be **only** the prefix preceding the first underscore in the file name. For example, **st1_1.fastq** should be named **st1** in the matrix.
 - The file should be named as follows **GMILabID_Taxon.tre** (e.g., **GMI01_st.TRE**, **GMI01_ec.TRE**, or **GMI01_sa.TRE**).
 - Ideally the tree files would include branch lengths but this is not required.
3. The vcf (variant call format) files for each sample if a reference based approach was used and such files were produced.
- The number of vcf files should match the number of samples found in the zipped archive from the ftp site.
 - Syntax for the names of the files should be **only** the prefix preceding the first underscore in the file name. For example, **st1_1.fastq** should be named **st1** in the matrix.
 - The file should be named as follows **GMILabID_Taxon.tre** (e.g., **GMI01_st1.vcf**, **GMI01_ec1.vcf**, or **GMI01_sa1.vcf**).

Via the Internet-based survey (https://www.surveymonkey.com/r/PT_2017_FASTQ_dataset; see also Appendix 3), answers should be submitted to the questions related to the Fastq data set section.

5.2 Evaluation of results

For both bacterial cultures and DNA (items 1a and 1b), the submitted sequence data (fastq-files) will be assembled using SPAdes [<http://bioinf.spbau.ru/spades>] and evaluated according to the following specific quality markers: e.g. read length (bp), N50 (bp), total number of contigs and total length of sequence (bp) including percentage of reference genome covered. In addition, the PT-organizers will assemble the submitted reads and compare these assemblies 1) towards the relevant closed genome to assess the sequence error rate and coverage of the scaffold and 2) between the obtained sequences in items 1a and 1b.

Assessment of the submitted results from the analysis of the fastq datasets (item 2) is based on two criteria: 1) the concordance among laboratories in their answers to the questions in the SurveyMonkey (Appendix 3) and 2) the concordance between participants' in the information



content contained in the SNP-matrix, vcf-files and the relationships among samples from the clustering analyses (i.e., the topology).

For the evaluation of the results, no official GMI quality threshold is currently available and therefore no acceptance limit has been defined for this proficiency test.

5.3 Deadline for submission of results

Results must be submitted electronically **no later than November 15th, 2017**. Immediately after this date, the survey will be closed and results submitted to the Internet-based survey, via the batch-upload and to the ftp-site will be evaluated. Delayed submission of results will not be accepted.

5.4 Analysis and publication of results

Individual results will be anonymized, and only the PT-organizers will have access to your laboratory's results. Each participating laboratory will receive an individual summary of the obtained performance. An overall report summarizing the results will be published and subsequently in a peer-reviewed publication. Authors and co-authors of the publications will be those who have contributed to the preparation and execution of the proficiency test. Due to the anonymity of results, the individual participating laboratories will not be acknowledged in the publications.

We are looking forward to receiving your results.

If you have any questions or concerns, please do not hesitate to contact us, preferably by using the web-based discussion forum (<https://foros.isciii.es/viewforum.php?f=7>). In addition to receiving a response to your question, bringing up an issue via the forum allows other participants to also benefit from the discussions and the PT-organizers' response.

PT organizer related to the dry-lab fastq datasets:

James Pettengill
U.S. Food and Drug Administration
Center for Food Safety and Applied Nutrition
CPK1 RM2D0195100 Paint Branch Parkway
College Park, MD 20740, US
Tel: +1 240-402-1992
E-mail: James.Pettengill@fda.hhs.gov



PT organizer in relation to other issues, e.g. organizational issues, please contact the GMI PT Coordinator:

Susanne Karlsmose Pedersen
National Food Institute, Technical University of Denmark
Kemitorvet, Building 204,
DK-2800 Kgs. Lyngby, DENMARK
Tel: +45 3588 6601
E-mail: suska@food.dtu.dk

— — —



Appendix 1

Using FTP to transfer files

FTP is an acronym for File Transfer Protocol and is used to transfer files between computers on a network. To access the folder for upload or download of files, do as described below.

Obtain access to upload or download files by using the relevant login provided by the proficiency test organizer.

Using a Windows-computer:

Open the Documents folder, and type 'ftp://cgebase.cbs.dtu.dk/' in the Address bar. Enter you username and password, click "Log on".

Using a Mac-computer:

FileZilla FTP client:

- Download and install FileZilla (<https://filezilla-project.org/>)
- Host:cgebase.cbs.dtu.dk
- Type username and password
- Connect

Or

Finder Mac application:

- In the Finder, choose Go > "Connect to Server," and wait for the pop-up window to show up.
- Specify server address <ftp://cgebase.cbs.dtu.dk> and click "Connect"
- In the new pop-up window enter you username and password, click "Connect"

Introduction

This survey seeks to capture info on participants' sequence procedures and specifications in relation to the bacterial cultures and DNA tested as part of the GMI Proficiency Test (PT) 2017.

The survey consists of six sections, collecting information on

1. User Information and Sample Storage
2. Bacterial Culture; DNA Isolation, Handling and Processing
3. Received DNA; Handling and Processing
4. Sequencing
5. Analysis of sequences; MLST and antimicrobial resistance genes
6. Submitted datafiles

If you have any questions or feedback for the submission of data via this survey, please contact the PT Coordinator, Susanne Karlsmose Pedersen (suska@food.dtu.dk), at the Technical University of Denmark.

A web-based discussion forum (<https://foros.isciii.es/viewforum.php?f=7>) is also available for participants in the GMI PT 2017, allowing for individual sign-up and discussion with other PT-participants and the PT organizers in relation to issues relating to the analysis for the present PT. Appendix 4 of the PT protocol (see <http://www.globalmicrobialidentifier.org/Workgroups/About-the-GMI-Proficiency-Test-2017>) presents detailed information on the PT discussion forum. We strongly encourage the use of this forum as both a resource among participants but also as a platform to ask questions of the organizers – which other participants might also be interested in hearing the answer.

Note: An asterisk (*) indicates a question that requires an answer.

GMI is a global, visionary taskforce of scientists and other stakeholders who share an aim of applying novel genomic technologies and informatics tools to improve global patient diagnostics, surveillance and research, by developing needs- and end-user-based data exchange and analysis tools for characterization of all microbial organisms and microbial communities.

The GMI proficiency test 2017 is supported by COMPARE, which has received funding from the European Union's Horizon 2020 research and innovation programme under grant agreement No 643476.

In addition, the GMI PT 2017 is supported by the GenomeTrakr Network and the National Food Institute.

* 1. Institute name / Organization name

* 2. Department name

* 3. Country

-

* 4. Name of person responsible for the handling of the PT-material

* 5. Dates in relation to the handling of the PT-material (date for upload of sequence data)

	DD	/	MM	/	YYYY
Date PT-material received	<input type="text"/>	/	<input type="text"/>	/	<input type="text"/>
Date processing the bacterial cultures started	<input type="text"/>	/	<input type="text"/>	/	<input type="text"/>
Date processing the bacterial cultures completed	<input type="text"/>	/	<input type="text"/>	/	<input type="text"/>
Date processing the DNA started	<input type="text"/>	/	<input type="text"/>	/	<input type="text"/>
Date processing the DNA completed (upload of sequence data)	<input type="text"/>	/	<input type="text"/>	/	<input type="text"/>

* 6. Storage conditions of the bacterial cultures in the time between reception and processing:
(please select one answer)

- ☐ -80°C
- ☐ -20°C
- ☐ 4°C
- ☐ Room temperature
- ☐ No storage time
- ☐ We did not receive bacterial cultures for this PT
- ☐ Other

If other, please define

* 7. Storage conditions of the DNA in the time between reception and processing:
(please select one answer)

- ☐ -80°C
- ☐ -20°C
- ☐ 4°C
- ☐ Room temperature
- ☐ No storage time
- ☐ Other

If other, please define

GMI Proficiency Testing 2017 - bacterial cultures and DNA

BACTERIAL CULTURES received

* 8. How were the bacterial cultures cultivated [as a decimal separator, please use full stop (.).]:

8.1 - Type of agar media/liquid broth:

8.2 - Incubation time (hours):

8.3 - Incubation temperature (°C):

* 9. For the Gram-negative bacterial cultures; DNA extraction procedure (enter 'NA' if not relevant):

9.1 - If manual extraction; kit used, full name:

9.2 - If manual extraction; catalogue number of kit:

9.3 - If manual extraction, modifications to kit protocol:

9.4 - If automatic extraction; robot used:

9.5 - If automatic extraction; specific protocol:

9.6 - If automatic extraction; modifications to protocol:

* 10. For the Gram-positive bacterial cultures; DNA extraction procedure (enter 'NA' if not relevant):

10.1 - If manual extraction; kit used, full name:

10.2 - If manual extraction; catalogue number of kit:

10.3 - If manual extraction, modifications to kit protocol:

10.4 - If automatic extraction; robot used:

10.5 - If automatic extraction; specific protocol:

10.6 - If automatic extraction; modifications to protocol:

11. For bacterial cultures, DNA concentration (ng/μl) prior to library preparation was measured on (please select one answer)

- ☐ Qubit
- ☐ Nanodrop
- ☐ DNA concentration not measured
- ☐ Other

If other, please specify:

* 12. Measure of DNA concentration (ng/μl) [as a decimal separator, please use full stop (.)]

12.1 GMI17-001-BACT (*Salmonella*)

12.2 GMI17-002-BACT (*Salmonella*)

12.3 GMI17-003-BACT (*E. coli*)

12.4 GMI17-004-BACT (*E. coli*)

12.5 GMI17-005-BACT (*S. aureus*)

12.6 GMI17-006-BACT (*S. aureus*)

13. Total DNA amount (microgram) [as a decimal separator, please use full stop (.)]

13.1 GMI17-001-BACT (*Salmonella*)

13.2 GMI17-002-BACT (*Salmonella*)

13.3 GMI17-003-BACT (*E. coli*)

13.4 GMI17-004-BACT (*E. coli*)

13.5 GMI17-005-BACT (*S. aureus*)

13.6 GMI17-006-BACT (*S. aureus*)

14. For bacterial cultures, DNA quality (e.g. RIN, 260/280 ratio and/or 260/230 ratio) prior to library preparation was measured on (please select one answer)

- ☐ Bioanalyser
- ☐ Nanodrop
- ☐ DNA quality not measured
- ☐ Other

If other, please specify:

15. Measure of DNA quality (e.g. RIN or 260/280 ratio) [as a decimal separator, please use full stop (.)]

15.1 GMI17-001-BACT (*Salmonella*)

15.2 GMI17-002-BACT (*Salmonella*)

15.3 GMI17-003-BACT (*E. coli*)

15.4 GMI17-004-BACT (*E. coli*)

15.5 GMI17-005-BACT (*S. aureus*)

15.6 GMI17-006-BACT (*S. aureus*)

16. If relevant; measure of DNA quality (260/230 ratio) [as a decimal separator, please use full stop (.)]

16.1 GMI17-001-BACT (*Salmonella*)

16.2 GMI17-002-BACT (*Salmonella*)

16.3 GMI17-003-BACT (*E. coli*)

16.4 GMI17-004-BACT (*E. coli*)

16.5 GMI17-005-BACT (*S. aureus*)

16.6 GMI17-006-BACT (*S. aureus*)

GMI Proficiency Testing 2017 - bacterial cultures and DNA

DNA received

17. For the DNA received, DNA concentration (ng/μl) prior to library preparation was measured on (please select one answer)

- ☐ Qubit
- ☐ Nanodrop
- ☐ DNA concentration not measured
- ☐ Other

If other, please specify:

18. Measure of DNA concentration (ng/μl) [as a decimal separator, please use full stop (.)]

18.1 GMI17-001-DNA (*Salmonella*)

18.2 GMI17-002-DNA (*Salmonella*)

18.3 GMI17-003-DNA (*E. coli*)

18.4 GMI17-004-DNA (*E. coli*)

18.5 GMI17-005-DNA (*S. aureus*)

18.6 GMI17-006-DNA (*S. aureus*)

19. Total DNA amount (microgram) [as a decimal separator, please use full stop (.)]

19.1 GMI17-001-DNA (*Salmonella*)

19.2 GMI17-002-DNA (*Salmonella*)

19.3 GMI17-003-DNA (*E. coli*)

19.4 GMI17-004-DNA (*E. coli*)

19.5 GMI17-005-DNA (*S. aureus*)

19.6 GMI17-006-DNA (*S. aureus*)

20. For the DNA received, DNA quality (e.g. RIN, 260/280 ratio and/or 260/230 ratio) prior to library preparation was measured on (please select one answer)

- ☐ Bioanalyser
- ☐ Nanodrop
- ☐ DNA quality not measured
- ☐ Other

If other, please specify:

21. Measure of DNA quality (e.g. RIN or 260/280 ratio) [as a decimal separator, please use full stop (.)]

21.1 GMI17-001-DNA (*Salmonella*)

21.2 GMI17-002-DNA (*Salmonella*)

21.3 GMI17-003-DNA (*E. coli*)

21.4 GMI17-004-DNA (*E. coli*)

21.5 GMI17-005-DNA (*S. aureus*)

21.6 GMI17-006-DNA (*S. aureus*)

22. If relevant; measure of DNA quality (260/230 ratio) [as a decimal separator, please use full stop (.)]

22.1 GMI17-001-DNA (*Salmonella*)

22.2 GMI17-002-DNA (*Salmonella*)

22.3 GMI17-003-DNA (*E. coli*)

22.4 GMI17-004-DNA (*E. coli*)

22.5 GMI17-005-DNA (*S. aureus*)

22.6 GMI17-006-DNA (*S. aureus*)

23. Did you perform quality check to verify the quality of the DNA on a gel (see description in the protocol of this optional check)

	Yes	No
23.1 GMI17-001-DNA (<i>Salmonella</i>)	<input type="radio"/>	<input type="radio"/>
23.2 GMI17-002-DNA (<i>Salmonella</i>)	<input type="radio"/>	<input type="radio"/>
23.3 GMI17-003-DNA (<i>E. coli</i>)	<input type="radio"/>	<input type="radio"/>
23.4 GMI17-004-DNA (<i>E. coli</i>)	<input type="radio"/>	<input type="radio"/>
23.5 GMI17-005-DNA (<i>S. aureus</i>)	<input type="radio"/>	<input type="radio"/>
23.6 GMI17-006-DNA (<i>S. aureus</i>)	<input type="radio"/>	<input type="radio"/>

GMI Proficiency Testing 2017 - bacterial cultures and DNA

SEQUENCING

24. What protocol was used to prepare the sample library for sequencing? For commercial kits please provide the full kit name, item number, and lot number if possible. For noncommercial kits please provide a citation for the protocol, or submit a summary of the protocol. Please note any deviations from the kit or cited protocol

For commercial kits; full kit name:

For commercial kits; catalogue number:

For commercial kits; lot number:

For noncommercial kits; citation for the protocol:

For noncommercial kits; summary of the protocol:

Deviations from the kit or cited protocol

* 25. Please indicate the sequencing platform you used in the proficiency test
(please select one answer)

- ☐ Ion Torrent PGM
- ☐ Ion Torrent Proton
- ☐ Genome Sequencer Junior System (454)
- ☐ Genome Sequencer FLX System (454)
- ☐ Genome Sequencer FLX+ System (454)
- ☐ PacBio RS
- ☐ PacBio RS II
- ☐ HiScanSQ
- ☐ HiSeq 1000
- ☐ HiSeq 1500
- ☐ HiSeq 2000
- ☐ HiSeq 2500
- ☐ HiSeq 4000
- ☐ Genome Analyzer Iix
- ☐ MiSeq
- ☐ MiSeq Dx
- ☐ MiSeq FGx
- ☐ ABI SOLiD
- ☐ NextSeq
- ☐ MinION (ONT)
- ☐ other

If other, please specify

26. Sequencing details #1
(please select one answer)

- ☐ Single-end
- ☐ Paired-end
- ☐ Not relevant

27. Sequencing details #2:

For the sequencing, the read length (bp) was set to be (expected read length)

* 28. Reads trimmed before upload
(please select one answer)

[Note; this question refers to trimming performed actively by the participant (i.e. trimming performed automatically by your sequencer is not relevant for this question).

Ideally, no trimming should be performed.

As part of the analysis of the sequences subsequent to the deadline of the PT, trimming will be performed by application of the same tool for all submitted sequences. Should trimming be an integrated part of your sequencing process (disregarding possible automatic trimming by your sequencer), please indicate with 'yes' to this question]

☐ Yes

☐ No

If trimmed, which tool was applied (in the text box below, please insert name and URL/link (if possible))

29. For the analysis of the sequences from the bacterial cultures and the corresponding DNA in the proficiency test, assembly is not required.

If, however, you were to assemble your sequences, which assembly tool would you apply? in the text box below, please insert name and URL (e.g. Velvet, <https://www.ebi.ac.uk/~zerbino/velvet/>, open access)

Assembly tool:

GMI Proficiency Testing 2017 - bacterial cultures and DNA

ANALYSIS of sequences

30. If any, which method was used to characterize or differentiate isolates (please select all that apply)?

- ☐ MLST
- ☐ Allele-based
- ☐ Gene-by-gene-based
- ☐ SNP-based
- ☐ None

Other (please specify)

31. If you determined the MLST-type of the sequenced DNA, how was the analysis performed (please select one answer)?

- ☐ MLST-analysis was performed on raw reads
- ☐ MLST-analysis was performed on contigs
- ☐ MLST-analysis was not performed

32. If you determined antimicrobial resistance (AMR) genes present in the sequenced DNA, how was the analysis performed (please select one answer)?

- ☐ Analysis for AMR-genes was performed on raw reads
- ☐ Analysis for AMR-genes was performed on contigs
- ☐ Analysis for AMR-genes was not performed

33. For the DNA from the received bacterial culture, if MLST-analysis was performed based on the sequence analysis, which MLST-type does the isolate belong to?

33.1 GMI17-001-BACT (*Salmonella*)

33.2 GMI17-002-BACT (*Salmonella*)

33.3 GMI17-003-BACT (*E. coli*)

33.4 GMI17-004-BACT (*E. coli*)

33.5 GMI17-005-BACT (*S. aureus*)

33.6 GMI17-006-BACT (*S. aureus*)

34. For the DNA from the received bacterial culture, if MLST-analysis was performed based on the sequence analysis, which alleles characterize the isolate?

34.1 GMI17-001-BACT (*Salmonella*)

34.2 GMI17-002-BACT (*Salmonella*)

34.3 GMI17-003-BACT (*E. coli*)

34.4 GMI17-004-BACT (*E. coli*)

34.5 GMI17-005-BACT (*S. aureus*)

34.6 GMI17-006-BACT (*S. aureus*)

35. For the DNA from the received bacterial culture, if analysis for antimicrobial resistance genes was performed based on the sequence analysis, which antimicrobial resistance genes does the isolate harbour (please list the genes according to the following order of antimicrobial classes: Aminocyclitols, aminoglycosides, β -lactams, fluoroquinolones, glycopeptides, lincosamides, macrolides, oxazolidones, phenicols, pleuromutilins, polypeptide antibiotics, quinolones, streptogramins, sulfonamides, tetracyclines, trimethoprim, other)?

35.1 GMI17-001-BACT (*Salmonella*)

35.2 GMI17-002-BACT (*Salmonella*)

35.3 GMI17-003-BACT (*E. coli*)

35.4 GMI17-004-BACT (*E. coli*)

35.5 GMI17-005-BACT (*S. aureus*)

35.6 GMI17-006-BACT (*S. aureus*)

36. For the received DNA, if MLST-analysis was performed based on the sequence analysis, which MLST-type does the isolate belong to?

36.1 GMI17-001-DNA (*Salmonella*)

36.2 GMI17-002-DNA (*Salmonella*)

36.3 GMI17-003-DNA (*E. coli*)

36.4 GMI17-004-DNA (*E. coli*)

36.5 GMI17-005-DNA (*S. aureus*)

36.6 GMI17-006-DNA (*S. aureus*)

37. For the received DNA, if MLST-analysis was performed based on the sequence analysis, which alleles characterize the isolate?

37.1 GMI17-001-DNA (*Salmonella*)

37.2 GMI17-002-DNA (*Salmonella*)

37.3 GMI17-003-DNA (*E. coli*)

37.4 GMI17-004-DNA (*E. coli*)

37.5 GMI17-005-DNA (*S. aureus*)

37.6 GMI17-006-DNA (*S. aureus*)

38. For the received DNA, if analysis for antimicrobial resistance genes was performed based on the sequence analysis, which antimicrobial resistance genes does the isolate harbour (please list the genes according to the following order of antimicrobial classes: Aminocyclitols, aminoglycosides, β -lactams, fluoroquinolones, glycopeptides, lincosamides, macrolides, oxazolidones, phenicols, pleuromutilins, polypeptide antibiotics, quinolones, streptogramins, sulfonamides, tetracyclines, trimethoprim, other)?

38.1 GMI17-001-DNA (*Salmonella*)

38.2 GMI17-002-DNA (*Salmonella*)

38.3 GMI17-003-DNA (*E. coli*)

38.4 GMI17-004-DNA (*E. coli*)

38.5 GMI17-005-DNA (*S. aureus*)

38.6 GMI17-006-DNA (*S. aureus*)

39. For the detection of the Multi Locus Sequence Type, which tool did you apply? in the text box below, please insert name and URL (e.g. MLST 1.7 (MultiLocus Sequence Typing), <http://cge.cbs.dtu.dk/services/MLST/>, open access)

Tool for detection of MLST:

40. For the detection of the resistance genes harboured in the sequences, which tool did you apply? in the text box below, please insert name and URL (e.g. ResFinder, <http://cge.cbs.dtu.dk/services/ResFinder/>, open access)

Tool for detection of
resistance genes:

GMI Proficiency Testing 2017 - bacterial cultures and DNA

SUBMITTED datafiles

* 41. The obtained non-assembled sequence data have been uploaded for bacterial cultures and DNA following the description of batch-upload in the PT-protocol, for

	Yes	No
<i>Salmonella</i>	<input type="radio"/>	<input type="radio"/>
<i>E. coli</i>	<input type="radio"/>	<input type="radio"/>
<i>S. aureus</i>	<input type="radio"/>	<input type="radio"/>

Comments:

Info:

For both bacterial cultures and DNA, the submitted sequence data (fastq-files) will be evaluated according to the following specific quality markers, e.g. read length (bp), N50 (bp), total number of contigs and total length of sequence (bp) including percentage of reference genome covered. In addition, the PT-organizers will assemble the submitted reads and compare these assemblies 1) towards the relevant closed genome to assess the sequence error rate and coverage of the scaffold and 2) between the obtained sequences for both the bacterial cultures and DNA.

Introduction

This survey seeks to capture info in relation to the fastq data set component of the GMI Proficiency test (PT) 2017.

If you have any questions or feedback for the submission of data via this survey, please contact the PT Coordinator, Susanne Karlsmose Pedersen (suska@food.dtu.dk), at the Technical University of Denmark.

A web-based discussion forum (<https://foros.isciii.es/viewforum.php?f=7>) is also available for participants in the GMI PT 2017, allowing for individual sign-up and discussion with other PT-participants and the PT organizers in relation to issues relating to the analysis for the present PT. Appendix 4 of the PT protocol (see <http://www.globalmicrobialidentifier.org/Workgroups/About-the-GMI-Proficiency-Test-2017>) presents detailed information on the PT discussion forum. We strongly encourage the use of this forum as both a resource among participants but also as a platform to ask questions of the organizers – which other participants might also be interested in hearing the answer.

Note: An asterisk (*) indicates a question that requires an answer.

GMI is a global, visionary taskforce of scientists and other stakeholders who share an aim of applying novel genomic technologies and informatics tools to improve global patient diagnostics, surveillance and research, by developing needs- and end-user-based data exchange and analysis tools for characterization of all microbial organisms and microbial communities.

The GMI proficiency test 2017 is supported by COMPARE, which has received funding from the European Union's Horizon 2020 research and innovation programme under grant agreement No 643476.

In addition, the GMI PT 2017 is supported by the GenomeTrakr Network and the National Food Institute, Denmark.

* 1. Institute name / Organization name

* 2. Department name

* 3. Country

-

* 4. Name(s) of person(s) responsible for the analysis

GMI Proficiency Testing 2017 - FASTQ dataset

FASTQ data set

5. Were reads quality filtered before conducting the analysis?
(please select one answer)

☐ Yes

☐ No

6. If reads were quality filtered, please provide the name of the program

7. For variant detection, which of the following did you use:
(please select one answer)

☐ A reference based approach

☐ De novo assemblies

☐ A combination of both

* 8. If you perform de novo assemblies, which tool did you apply (please insert name and URL; e.g. Velvet)?

(Enter 'NA' if you do not do de novo assemblies)

* 9. If you use a reference-based approach, which tools do you use for mapping and variant detection (please insert name and URL; e.g. Bowtie2, VarScan)?

(Enter 'NA' if you do not use a reference-based approach)

* 10. What kind of methodology for phylogeny construction did you apply?

☐ SNPs

☐ Methodology other than SNPs

If methodology other than SNPs (please specify):

If applying SNPs, go to question 11,

If not applying SNPs, go to question 13

11. Which quality criteria did you use for SNP calling? (e.g. % of mapped reads and minimum coverage to define variant).

12. Which criteria did you use for SNPs filtering:

12.1 - Filter SNPs with excess coverage (i.e. repetitive regions):

12.2 - Did you filter SNPs occurring in a cluster (a.k.a. pruning)

(indicate 'yes' or 'no'):

12.3 - Which definition of the cluster did you use (i.e. ≥ 3 SNPs in 1000 base pairs (bp):

12.4 - Other, please specify:

13. Which program did you use to build your tree (e.g., MEGA, MrBayes, PAUP*, GARLI, RAxML, etc)?

14. Which algorithm did you use to build your tree?

- ☐ Neighbor-joining
- ☐ UPGMA
- ☐ Bayesian
- ☐ maximum-likelihood
- ☐ Other

Other (please specify)

Please upload to the ftp-site your DNA sequence matrix as a fasta alignment file (see description in the PT-protocol)

15. If you do assemblies, do you calculate the number of contigs (please select one answer)

- ☐ Yes
- ☐ No
- ☐ We don't perform assemblies

16. If you do assemblies, do you filter out contigs below a certain size (please select one answer)

- ☐ Yes
- ☐ No
- ☐ We don't perform assemblies

If yes, indicate minimum size

17. If you do assemblies, do you calculate N50 (please select one answer)

- ☐ Yes
- ☐ No
- ☐ We don't perform assemblies

18. If you perform assemblies, do you calculate the size of the chromosome (please select one answer)

- ☐ Yes
- ☐ No
- ☐ We don't perform assemblies

19. Do you calculate coverage as a quality metric? (please select one answer)

☐ Yes

☐ No

* 20. Did you check for contamination and/or verify the species? If so, which tool did you apply?
In the text box below, please insert name and URL (e.g. KmerFinder 1.2)

(Enter 'NA' if you do not check for contamination and/or verify the species)

21. If you did check, could you verify the species?

☐ We did not attempt to verify species

☐ Yes

☐ No

If no, please indicate why

GMI Proficiency Testing 2017 - FASTQ dataset

SUBMITTED datafiles

Please carefully follow the instructions regarding the naming of submitted files and the samples that should be included in them! Thank you.

* 22. The following files have been submitted to the ftp-site:

	<i>Salmonella</i> dataset	<i>E. coli</i> dataset	<i>S. aureus</i> dataset
A fasta formatted DNA sequence matrix that was used for clustering (e.g., a fasta file extension)	<input type="text"/>	<input type="text"/>	<input type="text"/>
A newick formatted file with the clusters themselves (.tre file extension) (the format can be obtained through the R package APE or using FigTree's "Export Trees" option)	<input type="text"/>	<input type="text"/>	<input type="text"/>
vcf (variant call format) files for each sample if a reference based approach was used and such files were produced	<input type="text"/>	<input type="text"/>	<input type="text"/>

Comments:

The number and identity of samples in each uploaded file should match exactly those that were included in the original data (i.e., 14, 11, 11 sequences of *Salmonella*, *E. coli* and *S. aureus*, respectively). Within each file the samples should be named as the prefix within the original fastq file and the file should be named GMI LabID_Taxon.appropriateFileExtension (e.g., GMI01_ec.fasta). See the protocol for specific instructions and additional information on the samples to be included and the naming of them.

GMI Proficiency Test

Forum guide

Global Microbial Identifier



Content

Sign up to forum platform..... 3

Request to join GMI PT forum group..... 5

Introduce yourself to other GMI PT participants..... 7

Post a message on GMI PT forum 10


Troubleshooting 12

The purpose of the *GMI Proficiency Test* forum is to facilitate the exchange of information and experiences among GMI PT participants.

Sign up to forum platform

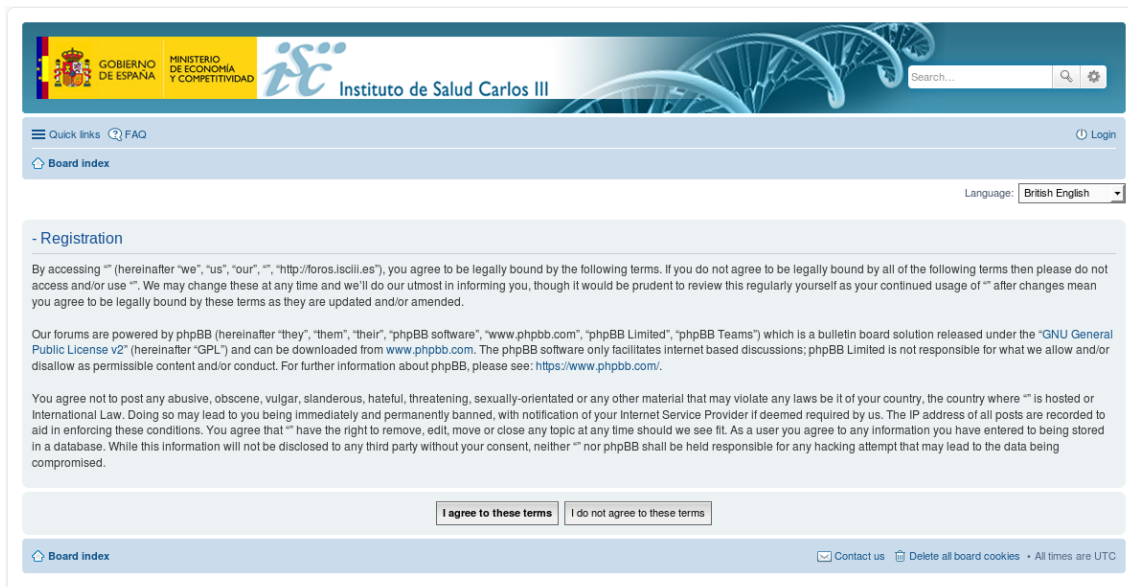
GMI Proficiency Test forum is hosted by the *Instituto de Salud Carlos III* (Spanish National Health Institute Carlos III). The first step is to register and create an account, which is described below.

Go to the GMI PT forum web page (<https://foros.isciii.es/viewforum.php?f=7>) and press the **Register** button.



The screenshot shows the login page of the GMI Proficiency Test forum. The header includes the logo of the Instituto de Salud Carlos III and the text "GOBIERNO DE ESPAÑA" and "MINISTERIO DE ECONOMÍA Y COMPETITIVIDAD". A search bar is located in the top right corner. Below the header, there are links for "Quick links" and "FAQ". A "Board index" link is also present. The main content area contains a message: "The board requires you to be registered and logged in to view this forum." Below this message are input fields for "Username:" and "Password:", a link for "I forgot my password", and checkboxes for "Remember me" and "Hide my online status this session". A "Login" button is located at the bottom of the login form. Below the login form, there is a "REGISTER" section with a message: "In order to login you must be registered. Registering takes only a few moments but gives you increased capabilities. The board administrator may also grant additional permissions to registered users. Before you register please ensure you are familiar with our terms of use and related policies. Please ensure you read any forum rules as you navigate around the board." Below this message are links for "Terms of use" and "Privacy policy". A "Register" button is located at the bottom of the register section. At the bottom of the page, there are links for "Board index", "Contact us", "Delete all board cookies", and "All times are UTC".

Read carefully forum terms and press *I agree to these terms* to accept agreement.



The screenshot shows the registration page of the GMI Proficiency Test forum. The header is identical to the login page. Below the header, there are links for "Quick links" and "FAQ". A "Board index" link is also present. The main content area contains a section titled "- Registration". Below this title is a paragraph of text: "By accessing "" (hereinafter "we", "us", "our", "", "http://foros.isciii.es/"), you agree to be legally bound by the following terms. If you do not agree to be legally bound by all of the following terms then please do not access and/or use "". We may change these at any time and we'll do our utmost in informing you, though it would be prudent to review this regularly yourself as your continued usage of "" after changes mean you agree to be legally bound by these terms as they are updated and/or amended." Below this paragraph is another paragraph: "Our forums are powered by phpBB (hereinafter "they", "them", "their", "phpBB software", "www.phpbb.com", "phpBB Limited", "phpBB Teams") which is a bulletin board solution released under the "GNU General Public License v2" (hereinafter "GPL") and can be downloaded from www.phpbb.com. The phpBB software only facilitates internet based discussions; phpBB Limited is not responsible for what we allow and/or disallow as permissible content and/or conduct. For further information about phpBB, please see: <https://www.phpbb.com/>." Below this paragraph is a third paragraph: "You agree not to post any abusive, obscene, vulgar, slanderous, hateful, threatening, sexually-orientated or any other material that may violate any laws be it of your country, the country where "" is hosted or International Law. Doing so may lead to you being immediately and permanently banned, with notification of your Internet Service Provider if deemed required by us. The IP address of all posts are recorded to aid in enforcing these conditions. You agree that "" have the right to remove, edit, move or close any topic at any time should we see fit. As a user you agree to any information you have entered to being stored in a database. While this information will not be disclosed to any third party without your consent, neither "" nor phpBB shall be held responsible for any hacking attempt that may lead to the data being compromised." Below this paragraph are two buttons: "I agree to these terms" and "I do not agree to these terms". At the bottom of the page, there are links for "Board index", "Contact us", "Delete all board cookies", and "All times are UTC".

Enter your username (with a length between 3 and 20 characters), email address and set up a password (must be between 8 and 15 characters long, must contain letters in mixed case and numbers). Additionally you could change your time zone. Enter confirmation code and press **Submit**.

The screenshot shows the registration page of the Instituto de Salud Carlos III. The header includes the Spanish government logo, the Ministry of Economy and Competitiveness, and the institute's name. A search bar is on the right. Below the header, there are links for 'Quick links' and 'FAQ', and a 'Login' button. The main section is titled 'Registration' and contains several input fields: 'Username' (with a note that it must be 3-20 characters), 'Email address', 'Password' (with a note that it must be 8-15 characters, mixed case, and contain numbers), and 'Confirm password'. There are also dropdown menus for 'Language' (set to 'British English') and 'My timezone' (set to 'UTC+02:00 - 13 Apr 2015, 12:23' and 'Africa/Blantyre'). Below these is a 'CONFIRMATION OF REGISTRATION' section with a text box for a confirmation code and a 'Refresh confirmation code' button. At the bottom, there are 'Reset' and 'Submit' buttons. The footer includes a 'Board index' link, 'Contact us', 'Delete all board cookies', and a note that all times are UTC.

A welcome email will be sent to your email address. Click on **Return to the index page** and log in using your selected username and password.

The screenshot shows the 'Information' page of the Instituto de Salud Carlos III. The header is identical to the registration page. Below the header, there are links for 'Quick links' and 'FAQ', and buttons for 'Register' and 'Login'. The main section is titled 'Information' and contains a message: 'Thank you for registering, your account has been created. You may now login with your username and password.' Below this message is a link that says 'Return to the index page'. The footer is identical to the registration page, including the 'Board index' link, 'Contact us', 'Delete all board cookies', and the note that all times are UTC.

Request to join GMI PT forum group

Joining as a member of GMI PT forum requires to be accepted by *Micro_Bio_GMI* group. Membership is restricted to *GMI Proficiency Test* participants. This section details the procedure to request that you be added to that group.

Click on a link located at the upper right corner of the screen that is labeled with your username. Click on **User Control Panel** and select **Usergroups** tab.

The screenshot shows the 'User Control Panel' with the 'Usergroups' tab selected. Under the 'Groups' section, there are two categories: 'MEMBERSHIPS' and 'PENDING MEMBERSHIPS'. Under 'MEMBERSHIPS', the 'Registered users' group is listed with a radio button. Under 'PENDING MEMBERSHIPS', the 'Micro_Bio_GMI' group is listed with a radio button. At the bottom right, there is a 'Select:' dropdown menu with 'Join selected' chosen and a 'Submit' button.

Click on **Micro_Bio_GMI** radio button. Select **Join selected** in **Select** dropdown list and press **Submit** button.

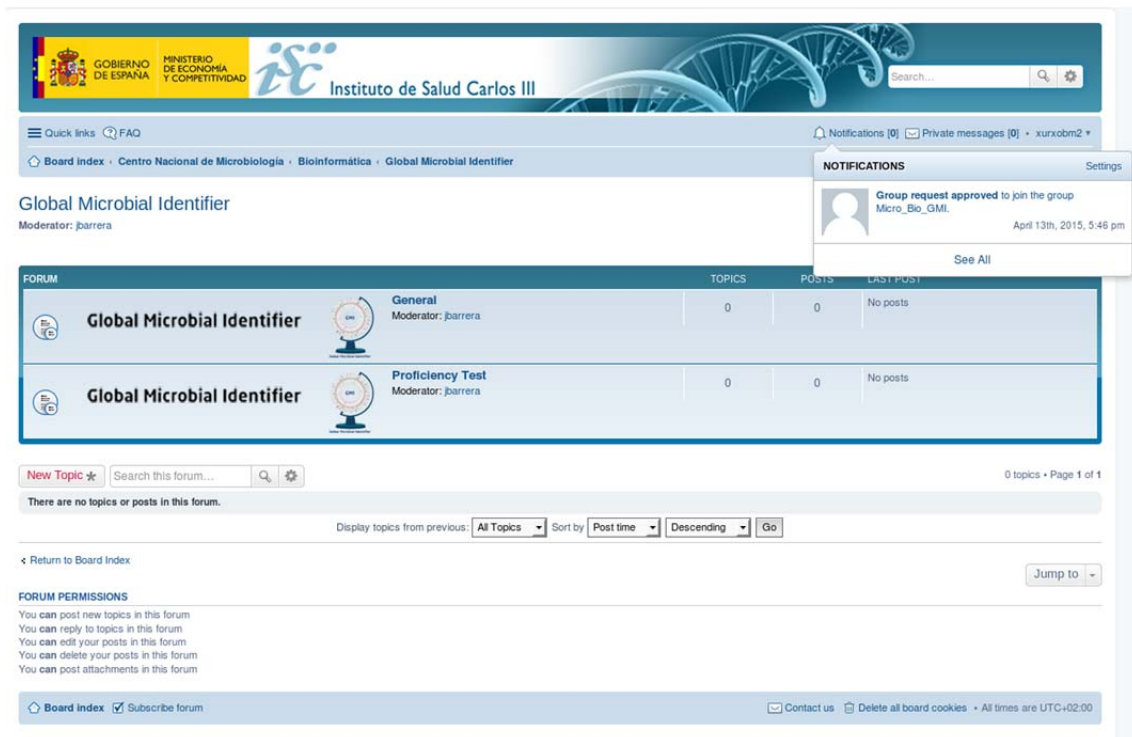
This screenshot is identical to the previous one, but the radio button next to the 'Micro_Bio_GMI' group under 'PENDING MEMBERSHIPS' is now selected.

Confirm request to GMI PT forum group.





The screenshot shows the top navigation bar of the Instituto de Salud Carlos III website, including the logo and search bar. Below the navigation bar, there is a 'Board index' link. The main content area displays a 'Request to join group' section with the question 'Are you sure you want to request joining the selected group?' and two buttons: 'Yes' and 'No'. At the bottom, there is a footer with 'Contact us', 'Delete all board cookies', and 'All times are UTC+02:00'.




Your request must be approved by GMI PT forum moderator. It should take not more than a few days. You will see a notification in the upper right corner of the screen when your request is approved.



The screenshot shows the top navigation bar of the Instituto de Salud Carlos III website, including the logo and search bar. Below the navigation bar, there is a 'Board index' link. The main content area displays a 'Request to join group' section with the question 'Are you sure you want to request joining the selected group?' and two buttons: 'Yes' and 'No'. At the bottom, there is a footer with 'Contact us', 'Delete all board cookies', and 'All times are UTC+02:00'.

Global Microbial Identifier
Moderator: jarrera

FORUM	TOPICS	POSTS	LAST POST
 Global Microbial Identifier General Moderator: jarrera	0	0	No posts
 Global Microbial Identifier Proficiency Test Moderator: jarrera	0	0	No posts



New Topic  Search this forum...  

There are no topics or posts in this forum.


Display topics from previous: **All Topics** Sort by **Post time** **Descending** **Go**

Return to Board Index

FORUM PERMISSIONS
You can post new topics in this forum
You can reply to topics in this forum
You can edit your posts in this forum
You can delete your posts in this forum
You can post attachments in this forum

Board index ☒ Subscribe forum  Contact us  Delete all board cookies • All times are UTC+02:00

NOTIFICATIONS Settings

 Group request approved to join the group Micro_Bio_GMI.
April 13th, 2015, 5:46 pm

See All

Introduce yourself to other GMI PT participants

The first time you log into the forum after gaining admission to the *Micro_Bio_GMI* group were accepted you should introduce yourself. This is not mandatory but is recommended to facilitate communication among all GMI PT participants.

Click on **General** category link (if you do not see *Global Microbial Identifier* forum categories, see Troubleshooting, page 12).

Global Microbial Identifier
Moderator: jarrera

FORUM	TOPICS	POSTS	LAST POST
Global Microbial Identifier Moderator: jarrera	0	0	No posts
Global Microbial Identifier Moderator: jarrera	0	0	No posts

New Topic Search this forum... 0 topics • Page 1 of 1

There are no topics or posts in this forum.

Display topics from previous: All Topics Sort by Post time Descending Go

Return to Board Index



JUMP TO

FORUM PERMISSIONS

- You can post new topics in this forum
- You can reply to topics in this forum
- You can edit your posts in this forum
- You can delete your posts in this forum
- You can post attachments in this forum

Board index Subscribe forum Contact us Delete all board cookies All times are UTC+02:00

Click on **Introductions** category link.



Instituto de Salud Carlos III

[Quick links](#)
[FAQ](#)





[Notifications \(0\)](#)
[Private messages \(0\)](#)
[xurxobm2](#)

[Board index](#)
[Centro Nacional de Microbiología](#)
[Bioinformática](#)
[Global Microbial Identifier](#)
[General](#)

General

Moderator: [jarrera](#)

[Mark subforums read](#)

FORUM	TOPICS	POSTS	LAST POST
 Introductions Introduce yourself, your lab and your research interests, etc... Moderator: jarrera	0	0	No posts
 ftp site for upload / download Issues about ftp site for downloading data and uploading results Moderator: jarrera	0	0	No posts
 Collection of seq. parametres (survey Monkey) Issues about survey Moderator: jarrera	0	0	No posts
 Discussions / Conclusions General discussions and conclusions about methods, protocols, etc... Moderator: jarrera	0	0	No posts

[New Topic](#)

0 topics • Page 1 of 1

There are no topics or posts in this forum.

Display topics from previous: [All Topics](#) Sort by [Post time](#) [Descending](#) [Go](#)

[Return to Board Index](#)

[Jump to](#)

FORUM PERMISSIONS

You can post new topics in this forum
 You can reply to topics in this forum
 You can edit your posts in this forum
 You can delete your posts in this forum
 You can post attachments in this forum

[Board index](#)
[Subscribe forum](#)
[Contact us](#)
[Delete all board cookies](#)
 • All times are UTC+02:00

Write a post introducing yourself and your lab and press **Submit** to publish it.



Instituto de Salud Carlos III

[Quick links](#)
[FAQ](#)

[Notifications \(0\)](#)
[Private messages \(0\)](#)
[xurxobm2](#)

[Board index](#)
[Centro Nacional de Microbiología](#)
[Bioinformática](#)
[Global Microbial Identifier](#)
[General](#)
[Introductions](#)

Introductions

[POST A NEW TOPIC](#)

Subject:

B
I
U
Quote
Code
List
List*
 π
img
URL
Normal
Font colour

Hello everyone,

My name is Jorge de la Barrera. I work on [CNM] ([National Center for Microbiology] [Bioinformatics Unit of ISCIII] [Spanish National Health Institute Carlos III]). This is a core service unit that provides bioinformatic analysis to all agencies belonging to ISCIII. I am focused on bioinformatics for microbiology for CNM researchers and reference labs.

Cheers

Jorge de la Barrera

BBCode is ON
 [img] is ON
 [bash] is OFF
 [url] is ON
 Smilies are OFF

[Save draft](#)
[Preview](#)
[Submit](#)

[Options](#)
[Attachments](#)

☐ Disable BBCode
☐ Do not automatically parse URLs
☐ Notify me when a reply is posted

[Board index](#)
[Contact us](#)
[Delete all board cookies](#)
 • All times are UTC+02:00

Once post is published it can be read by all GMI PT participants within **Introductions** forum category.



Instituto de Salud Carlos III

[Quick links](#)
[FAQ](#)
Notifications [0]
Private messages [0]
usuario1 ▾

[Board index](#)
[Centro Nacional de Microbiología](#)
[Bioinformática](#)
[Global Microbial Identifier](#)
[General](#)
[Introductions](#)

Hello to everyone

Moderator: [parrera](#)

[Post Reply](#)

1 post • Page 1 of 1

Hello to everyone

by [usuario1](#) • 14 Apr 2015, 11:22

Hello everyone,

My name is Jorge de la Barrera. I work on *CNM (National Center for Microbiology)* Bioinformatics Unit of ISCIII (*Spanish National Health Institute Carlos III*). This is a core service unit that provides bioinformatic analysis to all agencies belonging to ISCIII. I am focused on bioinformatics for microbiology for CNM researchers and reference labs.

Cheers

Jorge de la Barrera

[Post Reply](#)

1 post • Page 1 of 1



[Return to "Introductions"](#)
[Jump to ▾](#)

[Board index](#)
[Contact us](#)
[About us](#)
[Delete all board cookies](#)
• All times are UTC+02:00

Post a message on GMI PT forum

GMI PT forum is organized in categories to improve readability. When you want to write a message you should choose the right forum category to post on. This section details GMI PT forum categories.

Forum categories are organized in two branches: *General* and *Proficiency Test*. No messages can be posted at the main level.

FORUM		TOPICS	POSTS	LAST POST
	<div><div></div><div>Global Microbial Identifier General Moderator: jbarrera</div></div>	1	1	Hello to everyone by xurxobm2  April 14th, 2015, 11:47 am
	<div><div></div><div>Global Microbial Identifier Proficiency Test Moderator: jbarrera</div></div>	0	0	No posts

Introduction posts, issues about ftp site or survey and discussions/conclusions must be posted in the suitable category under *General* branch.

General

Moderator: jbarrera

Mark subforums read


FORUM		TOPICS	POSTS	LAST POST
	Introductions Introduce yourself, your lab and your research interests, etc... Moderator: jbarrera	0	0	No posts
	ftp site for upload / download Issues about ftp site for downloading data and uploading results Moderator: jbarrera	0	0	No posts
	Collection of seq. parametres (survey Monkey) Issues about survey Moderator: jbarrera	0	0	No posts
	Discussions / Conclusions General discussions and conclusions about methods, protocols, etc... Moderator: jbarrera	0	0	No posts

Proficiency Test branch encompass categories related to the PT itself.

Proficiency Test

Moderator: jbarrera

Mark subforums read


FORUM		TOPICS	POSTS	LAST POST
	DNA extraction / Purification / Libray Preparation / WGS Assesses the laboratory's DNA preparation and sequencing procedures Moderator: jbarrera	0	0	No posts
	Bioinformatics Moderator: jbarrera	0	0	No posts

Wet lab and whole genome sequencing issues must be posted in the suitable category under *DNA extraction / Purification / Library Preparation / WGS* category.

DNA extraction / Purification / Library Preparation / WGS

Moderator: jbarra

Mark subforums read



FORUM	TOPICS	POSTS	LAST POST
 Bacterial, cultures Moderator: jbarra	0	0	No posts
 Virus Moderator: jbarra	0	0	No posts

Dry lab issues must be posted in the suitable category under *Bioinformatics*.

Bioinformatics

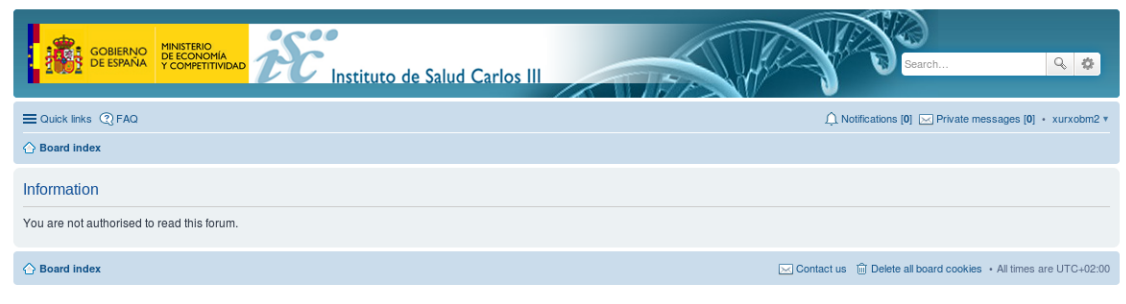
Moderator: jbarra

Mark subforums read

FORUM	TOPICS	POSTS	LAST POST
 Bacterial, Data sets Moderator: jbarra	0	0	No posts
 Virus Moderator: jbarra	0	0	No posts

Troubleshooting

Problem: You are not authorized to read this forum



This message is shown if you have not registered.

Solution: Register as user following steps described in this guide.

Problem: Global Microbial Identifier forum categories are not shown



GMT PT forum is hosted by corporate forum site of *Instituto de Salud Carlos III*. Therefore, GMI PT forum is not the root forum. To access directly to GMI PT forum you should browse through *Bioinformática* -> *Global Microbial Identifier* or use URL <https://foros.isciii.es/viewforum.php?f=7>